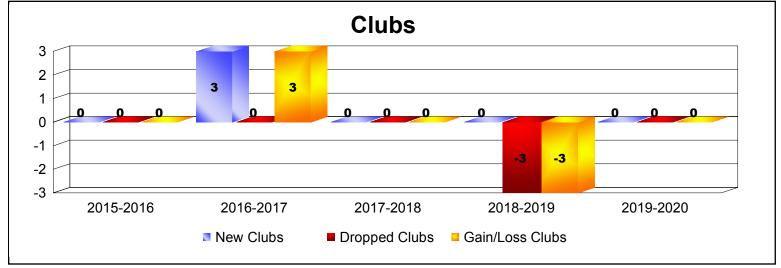
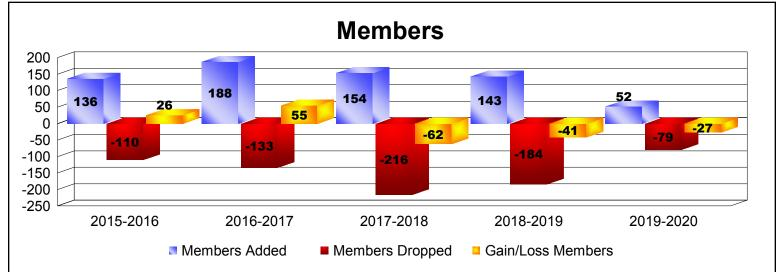
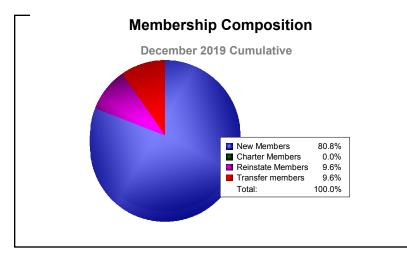
District A 16

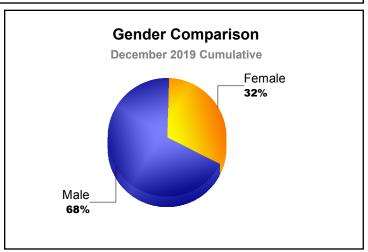
As of December 2019 Cumulative

| Year | New Clubs | Dropped Clubs | Gain/ Loss Clubs | New Members | Charter Members | Reinstate Members | Transfer Members | Total Member Added | Total Members Dropped | Gain/ Loss Members |
|-----------|--------------|------------------|------------------------|----------------|--------------------|----------------------|---------------------|--------------------------|-----------------------------|--------------------------|
| 2015-2016 | 0 | 0 | 0 | 117 | 5 | 6 | 8 | 136 | -110 | 26 |
| 2016-2017 | 3 | 0 | 3 | 101 | 71 | 4 | 12 | 188 | -133 | 55 |
| 2017-2018 | 0 | 0 | 0 | 128 | 7 | 4 | 15 | 154 | -216 | -62 |
| 2018-2019 | 0 | -3 | -3 | 115 | 3 | 5 | 20 | 143 | -184 | -41 |
| 2019-2020 | 0 | 0 | 0 | 42 | 0 | 5 | 5 | 52 | -79 | -27 |
| Average | 1 | -1 | 0 | 101 | 17 | 5 | 12 | 135 | -144 | -10 |









MBR0065 Page 1 of 1 1/6/2020 4:31:57AM